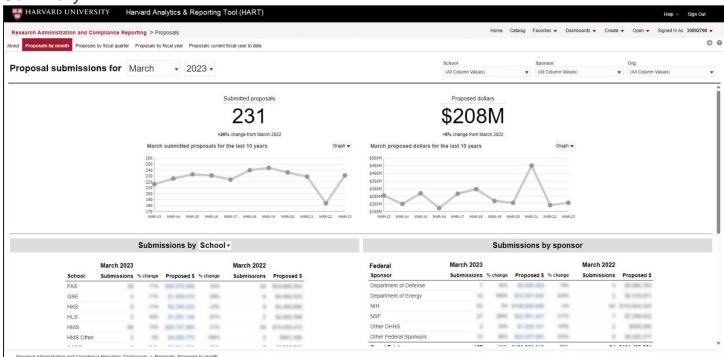
Proposals Dashboard

Research Administration and Compliance Reporting April 29, 2024 | Page 1 of 5

Jump To

- Summary
- Prompts
- Navigation
- Summary view
- Graphs
- Submissions by School/Org
- Submissions by Sponsor
- Detail view
- Security
- Data definitions

Summary



The <u>Proposals Dashboard</u> is a summary dashboard about outgoing sponsored proposals:

- How many proposals are submitted in the selected date range?
- What is the dollar amount of outgoing proposals?
- · Which schools are submitting proposals?
- Which sponsors is Harvard submitting to?
- How does a given time period's activity compare to the prior year?

Navigation

Research Administration and Compliance Reporting > Proposals

At the top of each dashboard page are breadcrumbs that allow you to return the Research Administration and Compliance Reporting landing page.

Prompts



For all dashboard pages, all prompts in the top header affect all other sections of the same dashboard page.

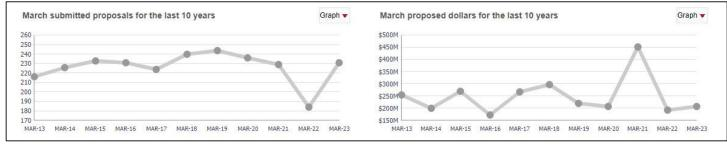
- In the case of Proposals by month
 - o The month always defaults as the prior calendar month.
 - Only one month/year combination can be picked at a time.
- In the case of Proposals by fiscal quarter
 - The quarter always defaults as the prior fiscal quarter.
 - Only one quarter/fiscal year can be picked at a time.
- In the case of Proposals by fiscal year
 - The fiscal year always defaults as the prior fiscal year.
 - Only one fiscal year can be picked at a time.
- In the case of Proposals current fiscal year to date
 - The current fiscal year to date range always starts with July of the current fiscal year.
 - The current fiscal year to date range always ends with the prior month.
 - o The current fiscal year to date range cannot be changed.
- For all pages, multiple school, sponsor, or org groupings can be selected.

Summary view



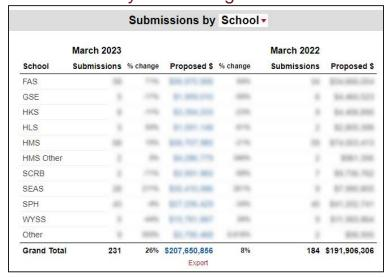
The summary view shows the total submissions and proposed dollars for the selected time period, as well as the percent change from the same time period of the prior year. If the school, sponsor, or org prompts are used, the summary view will update accordingly.

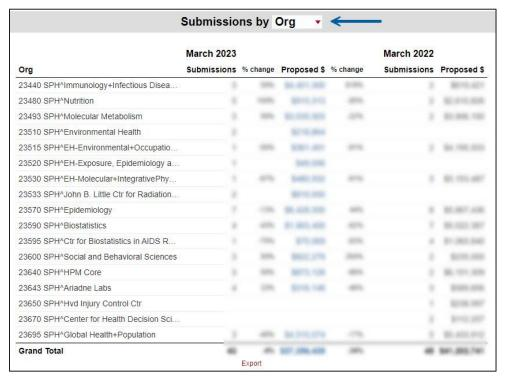
Graphs



The graphs display the total number of submissions (left) and proposed dollars (right) for the selected time period, compared to the same time period over the last ten years. If the school, sponsor, or org prompts are used, the graphs will update accordingly.

Submissions by School/Org





This section can be viewed by school (default) or org by changing the dropdown in the table's title bar. The table shows the submission numbers and proposed dollars rolled up by owning school (see below for school groupings), or owning org. The corresponding total of proposed dollars for each school/org is a link that will open a new tab to show the detailed list of individual submissions comprising the total. If the school, sponsor, or org prompts are used, the table will update accordingly.

Please note that if an org did not have submissions for the time period selected, or that same period a year ago, it will not show in the list of orgs.

Submissions by Sponsor

Federal Sponsor	Submissions by sponsor					
	March 2023 Submissions	% change	Proposed \$	% change	March 2022 Submissions	
NIH		- 100	\$10,007.76	0.00		\$10,111,000
NSF			\$5.6K-006			
Other DHHS			\$1,700,707			
Other Federal Sponsors		200	\$40,000	400		\$277,000
Grand Total	25	14%	\$23,855,575	-26%	22	\$32,382,652
Non-Federal	March 2023				March 2022	
Sponsor	Submissions	% change	Proposed \$	% change	Submissions	Proposed \$
Foreign Foundation/Nonprofit		60%	\$10.00	75%		\$100.477
Foreign Government						967.257
Foreign University						\$100,700
Multi-national Organization						\$40,000
US Foundation/Nonprofit		100	\$1,000,000	All I	10	\$6,796,965
US Hospital			Sec. see			
US Industry/For-profit		-87%	\$790,300	-86%		\$1,546,891
US Research Institute			\$100,000			
US University			D71.040			
Grand Total	18	-22% Exp	\$3,400,854 ort	-61%	23	\$8,820,089

This section shows the submission numbers and proposed dollars rolled up by ultimate sponsor (see below for sponsor groupings). The corresponding total of proposed dollars for each sponsor is a link that will open a new tab to show the detailed list of individual submissions. If the school, sponsor, or org prompts are used, the table will update accordingly.

Detail view



All links from the summary page open the detail view, showing each individual submission that adds up to the total clicked on the summary page. Additional prompts across the top of the page allow continued filtering of the details presented in this view. Provided that you have access to the segment in GMAS, the project number is a direct link to the initial proposal's request home page in GMAS

Security

All Grants Management users have access to this dashboard and will see the same data on the summary page. All Grants Management users will also be able to access the detail view, however, the "Project" column will only contain a link if the logged in user has access to the corresponding segment in GMAS

Data definitions

Billing agreements in GMAS are excluded from this dashboard (any projects in GMAS that have either the **research type** or **funding instrument** set to "Billing agreement")

Proposal

This is the original proposal sent to the sponsor. In GMAS, every segment has only one Initial Proposal or Competing Renewal, which is used on this dashboard for the date submitted and proposed amount.

Sponsor

On the summary dashboard page, the sponsor always refers to the **ultimate** sponsor – which is the prime sponsor if it exists, otherwise the direct sponsor. On the detail page, both direct and prime sponsor are shown.

School rollups

• FAS: Tubs 110, 115, 310, 340, 355, 370, 385, and 400

GSE: Tub 255

HKS: Tubs 205 and 215

HLS: Tub 265HMS: Tub 520

HMS Other: Tubs 490, 505, 510, 515, 535, 550, 565, and 570

SCRB: Tub 420
SEAS: Tub 325
SPH: Tub 275
WYSS: Tub 635
Other: All other Tubs

Sponsor rollups

For non-Federal sponsors, the groupings are based on sponsor type (as set and shown in GMAS as **organization type** on the organization home page).

For US Federal Sponsors, an additional grouping is in place for the following sponsors:

- Department of Defense
- Department of Energy
- NIH
- NSF
- Other DHHS
- Other Federal Sponsors

This grouping is set and shown in GMAS as the **Standard federal reporting group** on the organization home page.